Sonoma County Animal Services Cat and Dog Orientation



### Topics



Cat and Dog Experience Safety **Disease Control** Working with Cats Working with Dogs Kennel Flow Dog Fights Housekeeping

### Cat and Dog Experience




Who has pets at home? Who has fostered an animal? Who has taken a dog training class? Who has professional animal care experience?

### Safety First



Make sure all equipment is secured Never handle an animal you are uncomfortable with, regardless of level Clean up after yourself and the animals Don't force fearful animals Use positive reinforcement Don't allow animals to mingle If you have questions or problems, ask

### **Disease Control**



Common dog illnesses: Bordetella (kennel cough) Giardia Parvo

Common cat illnesses:

Upper Respiratory Infection (URI)

Calicivirus


Ringworm (Tinea)

### **Disease Control**



Dog treatments at intake How you can help DHLPP Wash hands/use sanitizer Bordetella Clean up urine and Strongid feces Flea Treatment Don't let animals Cat treatments at intake interact FVRCP Report sick animals Strongid Flea Treatment

### Color Level Program: cats



#### Green

Easy to handle, friendly Purrs and makes biscuits/kneads Often seeks attention Purple Difficult to handle Temperamental, timid, hisses, airplane ears

Need to be assessed by staff

### Working with Cats



#### Cat body language

Approach quietly and calmly

Offer your hand slowly—let the cat come to you

Avoid strong scents


Keeps cats off the floor

Always use positive reinforcement

Do not allow cats to mingle

Add notes to the enrichment logs

### Working with Cats



Top off water as needed Do not add food Scoop the litter box Do not move cats to another kennel

Make sure disc is open

Do not carry cats through the kennels

unless in a crate

Do not share toys between cats

### Working with Cats: enrichment



Cardboard boxes (shoe box size)

Toys

Treats

Catnip

Holding on lap or in arms

Petting

Brushing

Cattery: take in crate, one cat at a time, only during nice weather

### Color Level Program: dogs



#### Green

Well-adjusted and mannered Easy to handle Orange

Shy/fearful

Not easily collared or leashed

Jumpy

#### Purple

Reactive/high arousal

Mouthy

Resource guards

Difficult to manage

# Dog Behavior: body language



#### Dog Body Language 101

Displacement: kennel stress response due to lack of enrichment Yawning when not tired Licking chops without food present Scratching when not itchy Bites at paws/other body parts Sniffs ground/objects Shakes when not wet/dirty

# Dog Behaviors: warning signs



Yellow Flags Tail tucked Ears Back Displacement behaviors ...but wants interaction

Red Flags Stiff body/freezing Growling, barking Not taking treats, trembling, shaking Head whipping, whale eye Increased/multiple displacement behaviors Avoids interaction

### Working with Dogs: greeting

Correct


you

and/or back



Incorrect No eye contact Lean over and touch Let the dog come to Grab or hug Keep side or back Stare in the eye towards the dog Squeal/shout Pet or stroke the **Kiss head** side of face, body

# Working with Dogs: duties



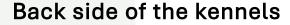
Work on reinforcing calm behavior Basic training skills Walk on a leash Play in the yards Spa attendant Go on hikes Enrichment—just as (or more) important than going for a walk Know your "audience"

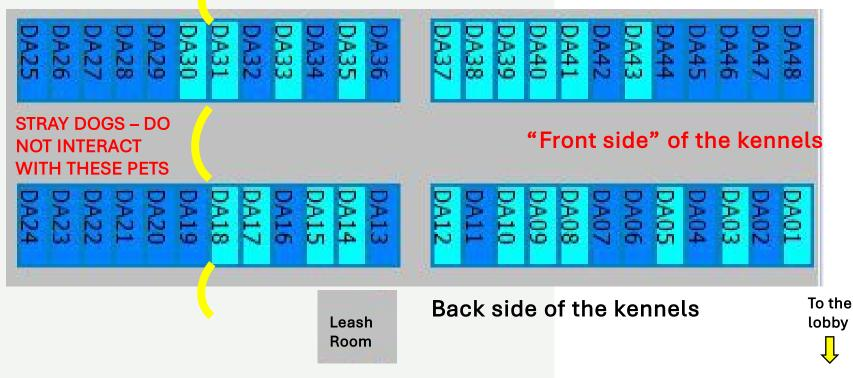
### Working with Dogs: enrichment



Squeaky/soft toys and tennis balls (outside and supervised only) Puzzle toys/boxes with treats/lick mats Sniffaris/scent work Filled Kongs, Nylabones, pupsicles Do not leave toys in kennels—dogs may ingest them Dogs can go out multiple times a day Quality over quantity

### Kennel Flow





Use the back side of kennels for dog enrichment and getting dogs out of the kennel, unless staff is cleaning.

Stray dogs are in the area marked by signs and a yellow chain. Do not interact with these dogs, unless instructed otherwise.

# **Dog Fights**



Refrain from letting dogs meet in the kennels, play yards or while walking Get help

If the dogs are on leashes, pull them away from each other

Separate between bites

Air horns are available

After a fight, dogs may be injured or aroused—avoid touching the dogs

Advise staff immediately



# Thank you for volunteering! Have fun!